
GEFRAN

MELT PRESSURE TRANSMITTERS

MN SERIES

Voltage output



MAIN FEATURES

- Pressure ranges from:
 0-35 to 0-2000 bar / 0-500 to 0-30000 psi
- Accuracy: < ±0.25% FSO (H); < ±0.5% FSO (M)
- · Fluid-filled system for temperature stability
- Mercury filling volume: MN0 (30mm³); MN1, MN2, MN3 (40mm³)
- 1/2-20UNF, M18x1.5 standard threads; other types available on request
- · Other diaphragms available on request
- Autozero function on board / external option
- · Drift Autocompensation function (SP version)
- Standard diaphragm is 15-5 PH stainless steel with GTP coating
- 17-7 PH corrugated diaphragm with GTP coating for ranges below 100 bar-1500 psi

GTP (advanced protection) Coating with high resistance against corrosion, abrasion and high temperature

AUTOZERO FUNCTION

All signal variations in the absence of pressure can be eliminated by using the Autozero function.

This function is activated by closing a magnetic contact located on the transmitter housing.

The procedure is permitted only with pressure at zero.

AUTOCOMPENSATES INFLUENCE OF MELT TEMPERATURE

Thanks to internal self-compensation, the MSP series transmitter cancels the effect of pressure signal variation caused by variation of Melt temperature.

This reduces at the minimum the read error caused by heating of the filling fluid (typical of all sensors built with "filled" technology).

The MN series of Gefran, are pressure transmitters for using in High temperature environment.

The main characteristic of this series is the capability to read temperature of the media up to 400°C.

The constructive principle is based on the hydraulic trasmission of the pressure.

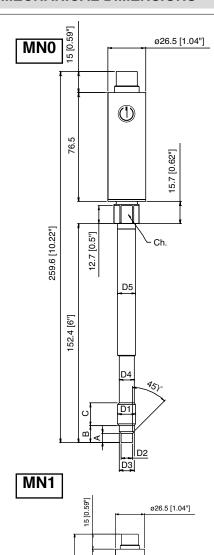
The fluid-filled system assures the temperature stability. The phisical measure is transformed in a electrical measure by means the strain-gauge technology.

TECHNICAL SPECIFICATIONS

(1)	
Accuracy (1)	H <±0.25%FSO (1002000 bar) M <±0.5%FSO (352000 bar)
Resolution	Infinite
Measurement range	035 to 02000bar
	0500 to 030000psi
Maximum overpressure	2 x FS
(without degrading performances)	1.5 x FS above 1000bar/15000psi
Measurement principle	Extensimetric
Power supply	1530Vdc N, C 1030Vdc B, M
	-15+15Vdc H, L
Maximum current absorption	25mA
Insulation resistance (at 50Vdc)	>1000 MOhm
Output signal Full Scale (FSO)	5Vdc (M, H) - 10Vdc (N, L)
,	5,1Vdc (B) - 10,1Vdc (C)
Zero balance (tollerance ± 0.25% FSO)	0Vdc (M, N, H, L) 0.1Vdc (B, C)
Zero signals adjustment	"Autozero" function
(tollerance ± 0.25% FSO)	Autozero function
Span adjustment within ± 5% FSO	See Manual
Maximum allowed load	1mA
Response time (1090% FSO)	~ 1ms
Output noise (RMS 10-400Hz)	< 0.025% FSO
Calibration signal	80% FSO
Output short circuit ingress and reverse polarity protection	YES
Compensed temperature range	0+85°C
Operating temperature range	-30+105°C
Storage temperature range	-40+125°C
Thermal drift in compesated range: Zero / Calibration / Sensibility	< 0.02% FSO/°C
Diaphragm maximum temperature	400°C / 750°F
Zero drift due to change in process	0.02 bar/°C
temperature (zero)	
Zero drift temperature for	
Autocompensated version (SP) within the temperature range 20°C-400°C inclusive	< 0.003 bar/°C 100 ≤ p < 500 bar 0.0014 %FS/°C p ≥ 500 bar
the drift temperature of the housing	0.0014 /61 3/ 0 p ≥ 300 bai
Standard material in contact	Diaphragm:
with process medium	• 15-5 PH with GTP coating
	17-7 PH corrugated diaphragm with GTP coating for ranges
	<100 bar(1500psi)
	Stem: • 17-4 PH
Thermocouple (model MN2)	STD: type "J" (isolated junction)
Protection degree (6-pole female connect)	IP65

FSO = Full scale output: (1) BFSL method (Best Fit Straight Line): includes combined effects of Non-Linearity, Hysteresis and Repeatability.

MECHANICAL DIMENSIONS

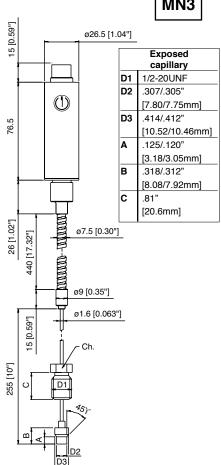


D1	1/2 - 20UNF
D2	ø7.8 -0.05 [ø0.31" -0.002]
D3	ø10.5 -0.025 [ø0.41" -0.001]
D4	ø10.67 [ø0.42"]
D5	ø12.7 [ø0.5"]
A	5.56 -0.26 [0.22" -0.01]
В	11.2 [0.44"]
С	15.74 [0.62"]
Ch [Hex]	16 [5/8"]

	5 [0.59"]	ø26.5 [1.04"]	MN2
771.1 [30.4"]	152.4 [6"] 45.2 [1.78"] 26 [1.02"] 76.5 [15 [0.59"]	026.5 [1.04"] 07.5 [0.30"] 07.5 [0.30"] 08.28 [1.10"] Ch.	MN2
L	_,	D2	
			MN3

••		i			
	15 [0.59"]		•	ø26.5	[1.04"]
;					
	76.5		(1)	26 [1.02"]	
752.4 [29.62"]	ø7.	5 [0.30		8"]	
	25.5 [1"]			457 [18"]	
52.4 [2					
ř.			W		
	152.4 [6"]		D5	P. P. [12.7 [0.5"]	
		O A	D1 D2	\$5)°	
			D3		

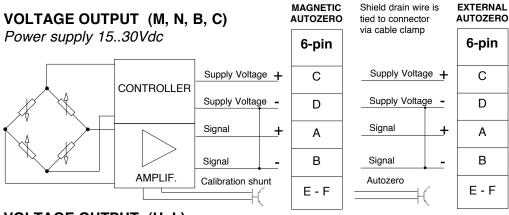
D1	M18x1.5
D2	ø10 -0.05 [ø0.394" -0.002]
D3	Ø16 -0.08 [Ø0.63" -0.003]
D4	Ø16 -0.4 [Ø0.63" -0.016]
D5	ø18 [ø0.71"]
А	6 -0.26 [0.24" -0.01]
В	14.8 -0.4 [0.58" -0.016]
С	19 [0.75"]
Ch [Hex]	19 [3/4"]



NOTE: dimensions refer to rigid stem length option "4" (153 mm - 6")

WARNING: For installation use a maximum tightening torque of 56 Nm(500 in-lb)

ELECTRICAL CONNECTIONS



6 pin connector VPT07RA10-6PT2 (PT02A-10-6P)



8 pin connector PC02E-12-8P Bendix

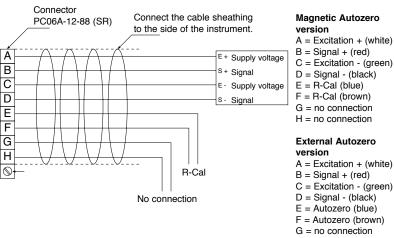


VOLTAGE OUTPUT (H, L)

Power supply -15..+15Vdc (*)

(*) The pin B of the connector must be connected to the common of the \pm 15Vdc supply

8-pin connector



Magnetic Autozero

A = Excitation + (white)

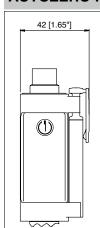
External Autozero

A = Excitation + (white)

G = no connection

H = no connection

AUTOZERO FUNCTION



The Autozero function is activated through a magnetic contact (external magnet supplied with the sensor).

See the manual for a complete Autozero function explanation.

ACCESSORIES

Connectors

CON300 6-pin mating connector (IP65 protection degree) 8-pin mating connector **CON307**

Extension cables

6-pin connector with 8m (25ft) cable C08WLS C15WLS 6-pin connector with 15m (50ft) cable 6-pin connector with 25m (75ft) cable C25WLS 6-pin connector with 30m (100ft) cable C30WLS

Other lengths consult factory

Cable color code

Conn.	Wire
Α	Red
В	Black
С	White
D	Green
Е	Blue
F	Orange

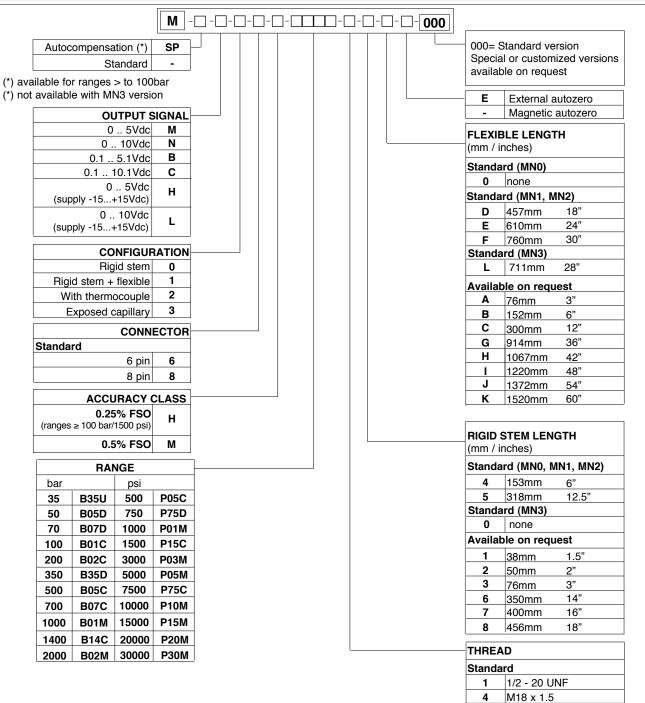
Accessories

SF18 Mounting bracket Dummy plug for 1/2-20UNF **SC12** Dummy plug for M18x1.5 **SC18** Drill kit for 1/2-20UNF KF12 Drill kit for M18x1.5 **KF18** Cleaning kit for 1/2-20UNF **CT12** Cleaning kit for M18x1.5 **CT18** Fixing pen clip **PKIT309** Autozero pen **PKIT312**

Thermocouple for MN2 model

Type "J" (153mm - 6" stem) **TTER 601**

ORDER CODE



Examples

MN2-6-M-B07C-1-4-D-000

Melt pressure transmitter with type "J" thermocouple, 0..10Vdc output, 6-pin connector, 1/2-20UNF thread, 700 bar full scale, 0,5% accuracy class, 153 mm (6") rigid stem, 457mm (18") flexible capillary.

MSPM0-6-M-P03M-1-4-0-000

Melt pressure transmitter autocompensated version, rigid stem, 0..10Vdc output, 6-pin connector, 1/2-20UNF thread, 3000 psi full scale, 0,5% accuracy class, 153 mm (6") rigid stem.

Sensors are manufactured in compliance with:

- EMC 2004/108/CE compatibility directive
- RoHS 2002/95/CE directive

Electrical installation requirements and Conformity certificate are available on our web site: www.gefran.com

GEFRAN reserves the right to make any kind of design or functional modification at any moment without prior notice.



via Sebina, 74
25050 PROVAGLIO D'ISEO (BS) - ITALIA
tel. 0309888.1 - fax. 0309839063
Internet: http://www.gefran.com

