GEFRAN

1000 / 1001 / 1101

CONFIGURABLE CONTROLLERS



Main features

- Inputs for thermocouples and resistance thermometers completely configurable from the faceplate
- · Offset function on the input signal
- Relay, mA or logic main output
- Between 1 and 3 configurable alarms
- · Auxiliary input for C.T.
- · Alarm for opencircuit load or shortcircuit probe
- PD alarm output configurable for cooling
- · Self-tuning/Auto-tuning, Soft-start, bumpless Man/Auto transfer
- Serial line: optoisolated 4-wires

Main applications

- · Plastics extrusion lines and injection moulding machines
- · Polymerisation plant for synthetic fibre production
- · Climatic chambers and test benches
- · Chemical and pharmaceutical industries
- · Food processing plant
- Packaging machinery
- Wood working machinery
- Polyurethane machinery
- · Cooling systems
- Industrial ovens and furnaces
- Rubber moulding machinery

GENERAL

Microprocessor controller, 48x96 (1/8 DIN) format for model 1000 and 96x96 (1/4 DIN) format for models 1001 and 1101 manufactured using SMT.

The 1000 family of controllers provide a complete operator interface, with a Lexan membrane faceplate to give IP54 frontal protection that has 3 keys, two green LED displays with 3 (1000) or 4 (1001 and 1101) digits, and red LED indicators for the 3 alarm relay outputs and a green LED for the main control output.

The main input for the control variable is universal and provides the possibility of connecting different types of signal: i Thermocouples of types J. K. N. S. R. T. i Resistance thermometer Pt100 (3-wire) ï Linear inputs:

0-50mV, 10-50mV keyboard definable 2-10V, 0-10V, 0-20mA, 4-20mA with an external shunt.

An auxiliary analogue input is available for a current transformer input. The instrument has a double control output that is both relay (5A a 250Vac $/30Vdc \cos \varphi = 1$) and static (24Vdc ± 10%, 12Vmin a 20mA) and up to a maximum of 3 alarm relay outputs (5A, $250Vac/30Vdc \cos \varphi = 1$). Alternatively, the control output can be analogue (0-20mA, 4-20mA or 0-10V, 2-10V).

The optional communications port can be Current Loop or RS485 with GEFRAN (Cencal) protocol with a maximum speed of 9600 baud (RS485).

The programming of the instrument is simplified by the grouping of the parameters into function blocks.

Access to the configuration parameters is protected by a hardware jumper and a protection code can be used to restrict the number of parameters that can be displayed and modified by the user. A PC programming kit is available for even simpler configuration, composed of a cable and a guided program for Windows environment (see data sheet code WINSTRUM).

TECHNICAL DATA

INPUTS

Accuracy 0,5% f.s. ± 1 digit Sampling time 120msec

TC- Thermocouple for 1000 instrument

J (Fe-CuNi) 0...800°C / 32...999°F

K (NiCr-Ni) 0...999°C / 32...999°F

N (NiCr-Si-NiSi) 0...999°C / 32...999°F

S (Pt10Rh-Pt) 0...999°C / 32...999°F

R (Pt13Rh-Pt) 0...999°C / 32...999°F

T (Cu-CuNi) -100...400°C / -148...752°F

for 1001, 1101 instruments J (Fe-CuNi) 0...800°C / 32...999°F

K (NiCr-Ni) 0...1300°C / 32...1999°F

N (NiCr-Si-NiSi) 0...1300°C / 32...1999°F

S (Pt10Rh-Pt) 0...1600°C / 32...1999°F

R (Pt13Rh-Pt) 0...1600°C / 32...1999°F

T (Cu-CuNi) -100...400°C / -148...752°F

Configured from the faceplate. The error on the ambient temperature compensation is 0,05°C for every 1°C variation. Over and under range, erroneous connection and opencircuit probe messages.

RTD 2/3-wires

for 1000 instrument Pt100 -19,9...99,9°C / -19,9...99,9°F Pt100 -199...400°C / -199...752°F

RTD 2/3-wires

for 1001, 1101 instruments

Pt100 -199,9...199,9°C / -199,9...199,9°F Pt100 -200...400°C / -328...752°F

DC - Linear

0...50mV, 10...50mV

 $Ri > 1M\Omega$

To be used only with external shunt on the controller for 0...10V, 0...20mA, 4...20mA signals.

OUTPUTS

Main output with direct action (heating) or inverse action (cooling).

Relay

With rating 5A at 250Vac/30Vdc $\cos \varphi = 1$ (3,5A at $\cos \varphi = 0,4$);

Spark suppression on the NO contact. (Order code R0):

Logic

 $24V \pm 10\%$, Rout = 470Ω (12Vmin a 20mA).

Protected against inverse polarity and shortcircuit.

Continuous

0...20mA or 4...20mA dc output on a max. resistance of 500Ω configurable as 0...10V with 500Ω load. Rload \geq 47K Ω . (order code V and I)

SERIAL LINE

Optoisolated 4-wires. Passive Current Loop (1200 baud) interface or RS485 4-wires (1200/2400/4800/9600 baud). Protocol: GEFRAN CENCAL

POWER SUPPLY

Standard: 100...240Vac/dc ± 10% on request: 11...27Vac/dc ± 10%

50/60Hz; 6VA max.

Protection by internal fuse not serviceable by the user.

AMBIENT CONDITIONS

Working temperature: 0...50°C Storage temperature: -20...70°C Humidity: 20...85%Ur non condensing

CONTROL

On/Off, P, PD, PID either for heating or cooling, with parameters configurable from the faceplate:

- Proportional band: 0,0...99,9% f.s.
- Integral time: 0,0...99,9 min
- Derivative time:

0,0...9,99 min (0,0...19,99 min)

- Reset power (proportional band position): 0...100%.
- Hysteresis (only for On/Off control):
 -199...999 (-999...1999) digit.
- Cycle time: -2...200 sec (0 for On/Off control).
- Soft-start (gradual increase of main output power over a predetermined time on switch on): 0...99,9 min
- Manual reset (correction of the offset after setting):

-199...999 (-999...1999) digit.

- Offset (setting a difference between the actual measurement of the input probe and the value read by the controller):
 - -199...300 (-300...300) digit.
- Automatic/Manual function with bumpless transfer between manual and automatic
- Automatic power on and power off to disactivate the instrument.

ALARMS

 3 alarms, settable as absolute, deviation or symmetrical deviation alarm with respect to the control setpoint with configurable mode (Hi or Lo).

- The alarm point may be set anywhere within the configured scale.
- AL1 alarm with PD action with configurable parameters.
- Proportional band is set for the hysteresis of AL1 in the range:
 - -199...999 (-999...1999) digit.
- Derivative time:

0,0...9,99 (0,0...19,99)min.

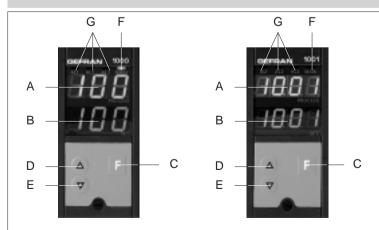
- Cycle time: 1...200 sec (0 for On/Off alarm).
- Alarm (AL3) may be used as opencircuit load alarm (HB) when used with input from a current transformer; configurable current scale: 0...99,9 (0...199,9)
- LBA (Loop Break Alarm) function alarm.
- Intervention time and power output in the alarm condition are configurable from the faceplate.
- Hysteresis for the alarm setpoint is configurable from the faceplate in the range:

 100, 200 (200, 1000) digit.
 - -199...999 (-999...1999) digit.

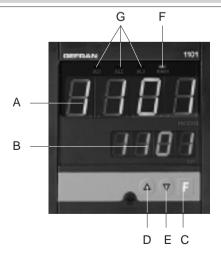
WEIGHT

320g (1000) 400g (1001, 1101)

FACEPLATE DESCRIPTION



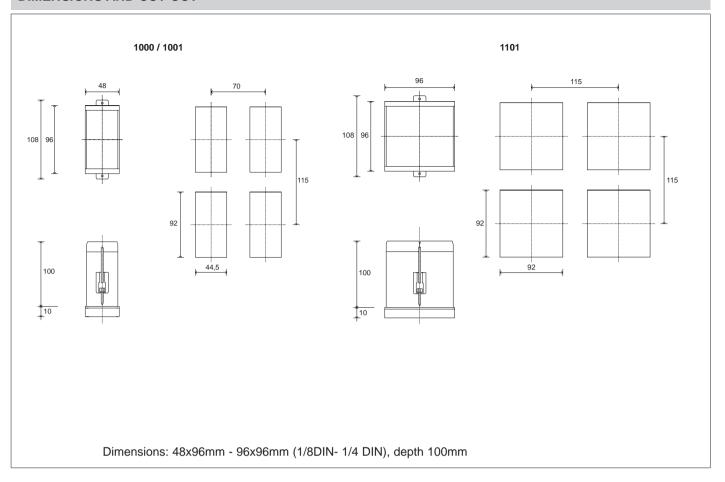
- A Indication of process variable green digits h. 14mm (1000), 10mm (1001), 20mm (1101)
- B Indication setpoint green digits h. 14mm (1000), 10mm (1001), 14mm (1101)
- C Function key
- D Raise key
- E Lower key



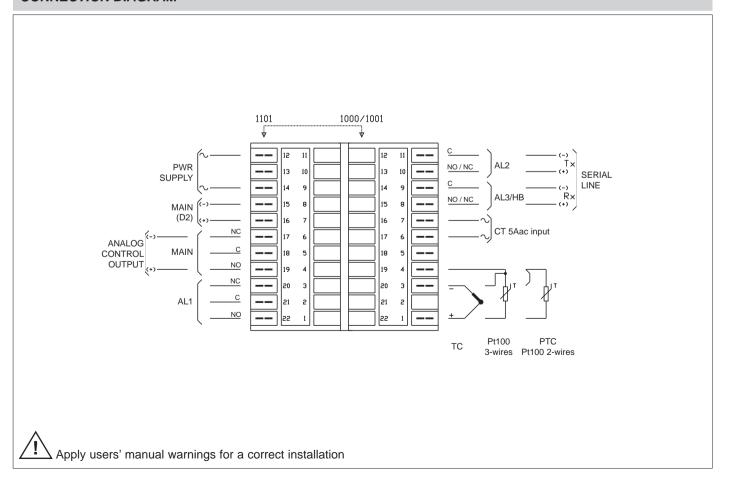
- F Main output indication, green led
- G Alarm LEDs, red led

IP54 faceplate protection (IP65 available)

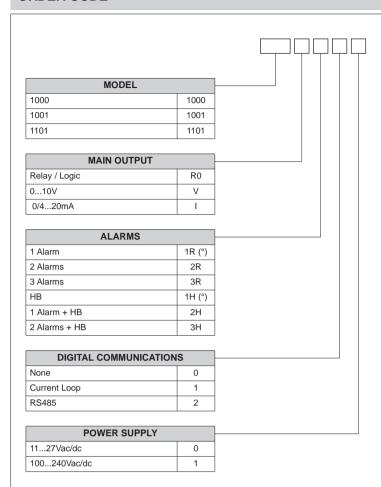
DIMENSIONS AND CUT-OUT



CONNECTION DIAGRAM



ORDER CODE



STANDARD CONFIGURATION HW and SW	
- With HW/SW configuration protection	
Setpoint = 400 AL1 = 100 AL2 = -100 AL3 = 600 Pb = 1,0% rSt = 0 Ct = 20sec PSt = 0% S.tu = 0 Lb.t = 0min Lb.P = 25% It = 4,0min dt = 1,0min SOF = 0 Hy1 = 1 Hy2 = 1 Hy3 = 1 Hb.S = 25,0	_no = 1 bAU = 0 FA.P = 0 Pro = 19 AL = 11 Out = 0 Typ = 0 Ct.a = 20sec dt.A = 1,00min oFt = 0 LO.S = 0 HI.S = 800 rEL = 0 Ar.F = 0 Ctr = 0 Hbf = 0 brd = 4 (1000) 6 (1001)

(°) Only type if the serial interface is requested

Please, contact GEFRAN sales people for the codes availability.

GEFRAN spa reserves the right to make any kind of design or functional modification at any moment without prior notice



In conformity to ECC 89/336/CEE and 73/23/CEE with reference to standards:

EN 61000-6-2 (immunity in industrial environment) EN 61000-6-3 (emission in residential environment) - EN 61010-1 (safety)

C - TICK

